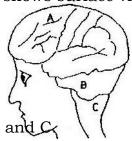
BIOLOGY PAPER 231/1 K.C.S.E 1999 **QUESTIONS**

SECTION A

- Name two processes that bring about the translocation of manufactured food 1.
- 2. Give two reasons why accumulation of lactic acid during vigorous exercise leads to an increase in heartbeat.
- 3. Explain why sexual reproduction is important in organisms
- State two advantages of natural selection to organisms 4.
- 5. Suggest tree reasons why green plants are included in a fish aquararium.
- State three ways by which plants compensate for lack of ability to move from 6. one place to another.
- An investigation plants with red flowers were crossed with plants with white 7. flowers.
 - All the plants in the F1 generation had pink flowers.
 - Give a reason for the appearance of pink flowers in the F1 generation. a)
 - If the plants the F1 generation were selfed, state the phenotypic ratio of b) the F2 generation.
- State two disadvantages of self-pollination.

SECTION B (40 MKS)

9. The diagram below shows surface view of a human brain.




Name the parts labeled B and C

- b) State three functions of the part labelled A
- State what would happen if the part labeled B was damaged. c)
- 10. Below is a list of organisms, which belong to classes Insecta, Myriapoda and Archnida: Tick, centipede, praying mantis, tsetse fly, millipede and spider. Place the organisms in their respective classes in the table below. Give reason in each case.

Classes	Organisms	Reasons
Insecta		
Myriapoda		
Arachnida		


- 11. Give reasons for each of the following:
 - Constant body temperature is maintained in mammals.
 - Low blood sugar level is harmful to the body.
- 12. A student set up an experiment as shown in the diagram below.



- What is being investigated in the experiment? a)
 - On the diagram below indicate the expected results after three days.

Why was it necessary to have wet cotton wool in the containe? iii)

- For More Free Acish past What is the role of the following to a germinating seed/
 - i) Oxygen
 - ii) Cotyledons.
 - 13. Distinguish between a community and population. a)
 - Describe how population of grasshoppers in a given area can be estimated.
 - 14. The photograph below represents a blood smear obtained from a person suffering from a certain disease.



- Name the structure labeled X. a)
- Name the structure labeled L b) i)
 - State the function of the source labeled M
- c) What disease was the person suffering from?
- List three ways by which micro-organisms enter the human body. d)

SECTION C (40 MARKS)

15. An experiment was carried out to investigate haemolysis of human red blood cells. The red blood cells were placed in different concentrations of sodium

chloride solution. The percentage of haemolysed cells was determined. The results were as shown in the table below.

		.60					
Salt	0.33	9 .36	0.38	0.39	0.42	0.44	0.48
concentration	6,50						
g/100cm ³ (%)	. 47.						
Red blood cells	4100	91	82	69	30	15	0
Haemolysed (%)							
77							

- a) i) On the grid provided, plot a graph of harmolysed red blood cells against salt concentration.
 - ii) at what concentration of salt solution was the proportion of haemolysed cells equal to non-haemolysed cells?
 - إنانيًا State the percentage of cells haemolysed at salt concentration of 0.45%

Account for the results obtained at:

- i) 0.33 percent salt concentration.
- ii) 0.48 percent salt concentration.
- c) What would happen to the red blood cells if they were placed in 0.50 percent salt solution?
- d) Explain what would happen to onion epidermal cells if they were placed in distilled water.

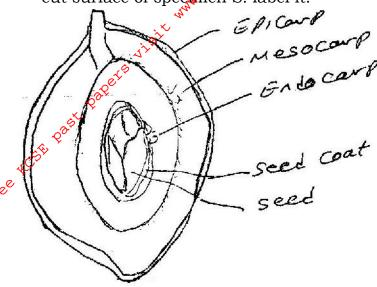
16. Describe the:

- a) Process of inhalation in mammals.
- b) Mechanisms of opening and closing of stomata in plants.
- 17. Explain how the various activities of man have caused pollution of air.

BIOLOGY PAPER 231/2 K.C.S.E 1999 PRACTICAL MARKING SCHEME

1. Confidential requirements Specimen S- Mango fruit, mature but not ripe, Specimen T- Leguminous pod (bean fruit) any legume.

You are provided with specimens labeled S and T. draw a plan diagram of the cut surface of specimen S. label it.



(b) Open specimen T longitudinally. State three differences between specimen S and T

S- One seed	T - Several seeds/ many, two -		
- Meso-carp/ epicarp and	ten		
endocarp	- Mesocarp fused with epicarp		
separated	and		
	endocarp		
- Placentation central Rej free	- Placentation marginal		
central	- Dry fruit		
- Fleshly succulent fruit			
- Absence of sutures/ lines of	- Presence of sutures/ lines of		
weaknesses	weakness		
- Pericarp thick	- Pericarp thin		

(c) With reasons in each case state the type of fruit and method of dispersal for specimen S and T

Specimen S

Type of fruit – Drupe

Reason - One seed/ hard endocarp/ fibrous endocarp/owwte

Method of dispersal - Animal/ Man

Reason - Fleshy mesocarp/ scented/ juicy/succulent/ brightly Coloured. Rej. Edible

Specimen T.

Type of fruit - legume pod/ leguminous fruit

Reason – two sutures/ lines of weakness

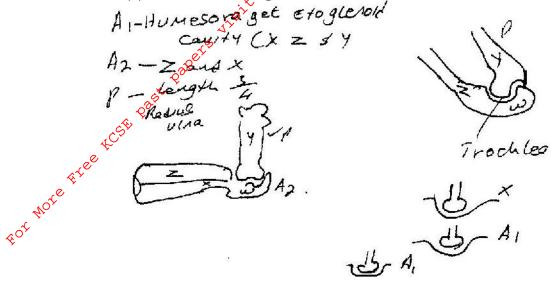
Method of dispersal- Mechanical (self) explosive mechanism

Reason - lines of dehiscence(two) lines of weakness.

- 2. You are provided with specimen labeled X, Y and Z
 - (a) Identify the specimens

X – Ulna

- Y- Humerus Rej. Humerous
- Z- Radius
- (b) Name the part of the mammalian body from which the specimens were obtained.
 - Forelimb arm/legs/ humerus/ upper arm/ ulna and radius lower arm
- (c) Make a drawing to show how X, Y, and Z are articulated



State the magnification of your drawing X 1/4 - X1

(d) With reasons name the type of joint formed at the proximal and distal ends of Specimen Y

Proximal end- Ball and socket

Reason- Head shaped like a ball/ ball like/ rounded head/ round head/ allow movement.

Distal end- Hinge joint

Reason – allow movement in only one plane/ presence of a groove/ presence of condy/ troches which articulates with sigmoid notch.

(e) What is the significance of the part labelled W
Attachment of muscles/ tendons; formation of hinge joint; with adjacent bone) Prevent overstretching of forearm backwards; allows movements in only plane/ 180 degrees.

You are provided with a specimen labeled R. Examine it

(f) Name the observable features that adapt the specimen to:

Forward movement

- Trail/ tail fin/tail muscles/candal fin Balancing
- Pectoral fins; pelvic fins
 - Staying upright
- Dorsal fins; anal fins/ventral fins
 - Fast movement
- Streamlined body
- backward facing scales,
- Slimy/ Mucoid surface

3. You are provided test for the food substances in the suspension in the table below.

(a) Using reagents provided test for the food substances in the suspension. In the table below, record the food tested, your procedures, observations and conclusions.

		<u> </u>		
	Food Substance	Procedure	Observation	Conclusion
	Starch Pagerts	Add a drop of lodine on M on a white tile	Brown colour/ retain colour of iodine/ yellow/ reddish Acc. No colour change Rej. Red/No change alone	Starch absent
× ×	Reducing sugar	Add a few drops of benedict's solution and warm/ heat/ boil	Blue colour of benedict's solution/ colour change to purple/ violet Rej. No change alone	Reducing sugar absent/ monosachariaple sugar absent/ Rej specific names of sugars e.g glucose
	No reducing sugar	Add a few drops of HCl and heat; (cool), add sodium bicarbonate; add benedict's solution and heat Note – stop heating if step is omitted.	Fizzing/ effervescence/bubbling; Red precipitate/ colour changed from blue to green, yellow orange/ brown/ red; order of colour must be correct. Acc. Final colour change. E.g green, yellow, orange brown	Non- reducing sugar; presence of reducing sugar after hydrolysis.
	Protein	Add 1% CuSO ₄ ; Sulphate and then sodium hydroxide - If formula is used must be correct. Order does not matter	Colour change to purple/violet	Protein present

- If food substance is omitted or wrong, procedure, observation and conclusion wrong
- If cooling absent in non- reducing sugars stop marking
- (b) Name two enzymes that may be required to digest suspension M in the alimentary canal in human beings.
 - Pepsin/ trysin/ erepsin /sucrose/ invertase
- (c) State the role of hydrochloric acid and sodium hydrogen carbonate in the experiment.
 - HCl hydrolyze/breakdown/ digest/convert/ change; non- reducing sugars/disaccharides/ complex sugars/(rej sucrose) for reducing sugars/simple sugars/ monosaccharides

Eot Wo

For More Pree Kraft past papers viet who free tree kraft past papers . Com