Name	e ^e Index No:
231/2 BIOLOGY PAPER 2 THEORY	Candidate's Signature
BIOLOGY	Date:
PAPER 2	
THEORY	
JULY/AUGUST- 2014	
TIME: 2 HOURS	
Que la companya de la companya dela companya dela companya dela companya de la companya dela companya de la com	

RACHUONYO SUB-COUNTY JOINT EVALUATION EXAM

Kenya Certificate of Secondary Education (K.C.S.E.)

2312 Biology Paper 2

INSTRUCTIONS TO CANDIDATES

- Write your **name** and **index number** in the spaces provided above
- **Sign** and write the **date** of examination in the spaces provided.
- This paper consists of two sections A and B
- In section B answer questions 6 compulsory and either question 7 or 8 in the spaces provided after question 8
- Answer *all* the questions in the spaces provided.
- Candidates should answer all the questions in English

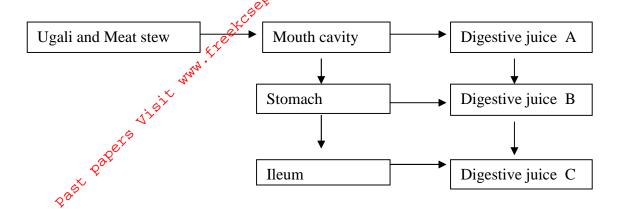
For Examiners Use Only

Section	Question	Maximum score	Candidate's score
A	1	8	
	2	8	
	3	8	
	4	8	
	5	8	
В	6	20	
	7	20	
	8	20	
TOTAL		80	

This paper consists of 8 printed pages. Candidates should check to ascertain that all pages are printed as indicated and that no questions are missing.

1

1. The flow diagram below represents passage of a meal through the human digestive system. Study the diagram and answer the questions that follow.



(a) Name the physical process that will occur in mouth cavity	(1mk

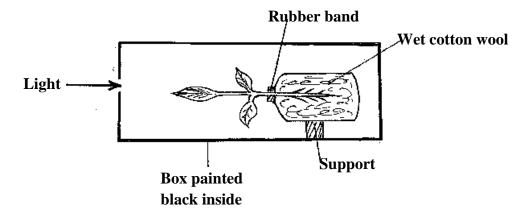
(b) Name the digestive juices B and C	(2mks)
B	
C	

(c) Explain two ways in which the digestive system is protected from corrosive effects of digestive

	juices.	(2mks)
(d)	Name the hormone that stimulate secretion of juice B .	(1mk)

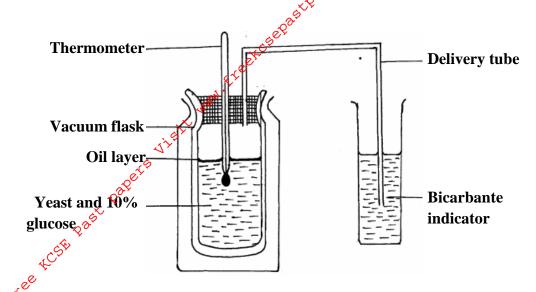
(e) Identify **two** contents of digestive juice **A** (2mks)

2. The diagram below represents an experimental set up to investigate the effect of light and gravity on a growing seedling.



	(a) Draw a diagram of the seedling to represent the expected results after three days. **Tree **Tre	(2mks)
	case passing a second control of the second	
	ktest of the state	
	water.	
	Jidi ¹	
	adeits	
	Date P	
		(1 1)
& ₄	(b) (i) State a control experiment for the effect of gravity in this experiment.	(1mk)
More	(ii) Explain the results that would be obtained in the control experiment	
\$	(ii) Explain the results that would be obtained in the control experiment.	(2mks)
	(c) State three differences between Endocrine and Nervous responses.	(3mks)
3.	(i) State four structural differences between skeletal muscles bicips and smooth muscles	e.g gut
	muscles.	(4mks)
		•••••
	(ii) Name the cartilage found between the bones of the vertebral column.	(1mk)
	(iii) What are the functions of the cartilage named in d (ii) above	(3mks)

4. The set of apparatus was assembled by a group of students to investigate some physiolocal process.



thote (a)	(i) Give two aims of the experiment.	(2mks)
	(ii) Explain observations expected after 24 hrs	(2mks)
(b)) Before the experiment., the glucose was boiled then cooled.	
	(i) Why was it necessary to boil the solution	(1mk)
	(ii) What was the importance of oil layer in the experiment?	(1mk)
(c)) Describe a control experiment for the set up?	(1mk)
(ď) Suggest one industrial application of the process being investigated ?	(1mk)
5.	(a) Human somatic cells had 46 chromosomes in their nucleus. State the number out of the 46 and name them in male human beings.	r of sex chromosom
		(2111K3)

(b) Haemophiliac is due to recessive gene. The gene is sex linked and located on the \mathbf{x} chromosome. A phenotypically normal parents gave birth to one boy who is haeophiliac.

(i)	What are the possible parental genotypes.	(2mks)
		• • • • • • • • • • • • • • • • • • • •
	.s	
	N. C.	
(iii)	Work out the genotypes of off springs using the pinnate square.	(4mks)

For More Free Acst Pagers

SECTION B (40 MARKS)


Answer questions 6 (compulsory) and either question 7 or 8 in the spaces provided after question 8

6. The length of a grasshopper femur and internode of a seedling were recorded in a period of 24 weeks. The results are recorded in the table below.

Week	1	3	5	7	10	13	16	18	20	24
Average length of femur	8.0	9.0	9.0	9.0	13.0	13.0	15.0	19.0	19.0	19.0
Average length of	5.0	6.5	10.5	16.5	24.5	27.5	32.5	34.5	36.0	37.5
internode(mm)										

(a) Plot a graph of length of femur and internode against time on the same axis

(7mks)



(b) (1)V	Vhat was the average length of internode in the 8" week?	(1mk)
(ii)S	uggest how average length of internodes was obtained.	(2mks)
		•••••
(c) Nam	ne the type of growth curve shown by	
(i)	Grasshopper	(1mk)
(ii)	Seedling	(1mk)
` '	ount for the change in length for fermur between	(2mks)

	(ii)	16 th and 20 th week 16 th and 20 th week	(2mks)
		ee pasi	
		de exception of the contract o	
		and Ex	
	(e) (i)	State what capes increase in length of internodes in the seedling.	
	(-) (-)	······································	
		······································	
	(ii)	Which animal phylum exhibits the growth pattern of the fermur.	
	4CSF		
02e &2	e (iii)	Name the hormone responsible for the growth pattern in grasshopper.	
nore			
•	(iv)	Work out the rate of growth of the seedling between week 7 to 10	(2mks)
	(1V)	work out the rate of growth of the seeding between week 7 to 10	
			•••••
7.	Describe	e the structure and function of various parts of the skin	(20mks)
8.	(a) Duri	ng a voting exercise tension was high one of the aspirants was furious and wanted	to
		a very aggressive opponent. Explain the physiological changes that occur in his boare him for the fight.	ody to (14mks)
		Identify each of the following responses described below.	(1 4 IIIK5)
		a) A person coughs whenever a foreign body irritates the respiratory tract	(1mk)
	(1	b) Whenever a bell is rung, a dog is presented with a meal. After several days of practice, the dog salivates once the bell is rung even if food is not available	(1mk)
	(ii) State	e the difference between the two responses identified in (b) above	(4mks)
			••••
	•••••		••••
			••••

	A Company of the Comp
	Life except and the second sec
	The state of the s
	Q ^{do} ei ^z
	¥
	_ C
& yes	<i>9</i>
ot note fitee	
~. \$10	
0′	
	•••••••••••••••••••••••••••••••••••••••